

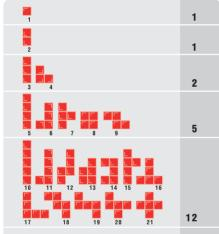
The strategy game for the whole family



The game consists of the following parts:

- · a board of 400 squares
- 84 pieces in four different colors (21 pieces per color)

Each of the 21 pieces of a color is of a different shape. There are: 1 piece of only one square, 1 piece of two squares, 2 pieces of three squares, 5 pieces of four squares, and 12 pieces of five squares (see figure 1).



2 GOAL OF THE GAME

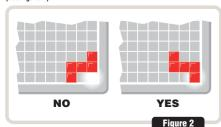
Each player has to fit as many of his/her 21 pieces on the board as possible.

Figure 1

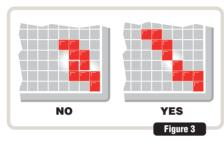
HOW TO PLAY

Each player chooses a color and places that set of 21 pieces in front of his/her side of the board. The order of play is as follows: blue, vellow, red, green.

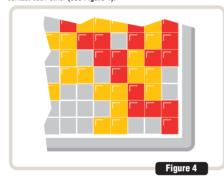
The first piece played by each player must cover a corner square (see figure 2).



Each new piece must touch at least one other piece of the same color, but only at the corners. Pieces of the same color cannot be in contact along an edge (see figure 3).



There are no restrictions on how pieces of different colors may contact each other (see Figure 4).



Once a piece has been placed on the board it cannot be moved during subsequent turns.



The game ends when all players are blocked from laying down any more of their pieces. This also includes any players who may have placed all of their pieces on the board. Scores are tallied, and the player with the highest score is the winner.

Scoring: Each player then counts the number of unit squares in his/her remaining pieces (1 unit square = -1 point). A player earns +15 points if all of his/her pieces have been placed on the board plus 5 additional bonus points if the last piece placed on the board was the smallest piece (one square).

Figure 5 shows an example of a completed game where the blue

- The **blue** player has placed all his/her pieces, and the smallest piece has been played last. **Score:** +20 points
- The yellow player could not place 2 four-square pieces.
 Score: -8 points
- The red player could not place 1 three-square piece,
- 4 four-square pieces, and 1 five-square piece. **Score: -24 points**
- The green player could not place 1 three-square piece, 3 four-square pieces, and 1 five-square piece. Score: -20 points

Figure 5

Games typically last 20 to 30 minutes. GAME VARIATIONS

DURATION OF A GAME

- A) Two Teams of Two Players (Four Players)
 The playing order stays the same: blue, yellow, red, green.
- One team controls the blue and red pieces, and the other team controls the yellow and green pieces.
- At the end of the game, each team calculates its score by adding the scores of its members. The winners are the players of the team with the highest score.

B) Two Players

- The playing order stays the same: blue, yellow, red, green.
- One player controls blue and red, and the other player controls vellow and green.
- At the end of the game, each player calculates his/her score by adding the scores of his/her colors. The winner is the player with the highest score.

C) Three Players

- Each player chooses one color.
- . The playing order stays the same: blue, yellow, red, green.
- The remaining color is shared, and is played alternately by each player
- Final scores are calculated in the same way as for the standard 4-player game. The score of the shared color is ignored.

D) One-player (Brainteasers)

Single players can test their wits with the following brainteasers:

· Brainteasers with all 84 pieces in the game

Place all 84 pieces on the 20 by 20 board while respecting the rules of the game set out above. More difficult: same brainteaser as above but with the added constraint of placing the pieces in descending order of size. You must first place all the pieces with 5 squares, then all the pieces with 4 squares, then all the pieces with 3 squares, then the pieces with 2 squares, and then finally the sindle squares.

. Brainteasers with the 20 four-square pieces

Place the 20 pieces with 4 squares in an 8 by 10 rectangle.

More difficult: same brainteaser as above, but any pieces of the same color cannot be in contact along

Brainteasers with the 48 five-square pieces
Place the 48 pieces with 5 squares in a 15 by 16
rectangle. More difficult: same brainteaser as
above, but any pieces of the same color cannot
be in contact along their edges.

STRATEGY TIPS

- At the beginning of the game, move towards the center of the board in order to take up a maximum amount of space. If you remain confined to the corner you start in, you will not be able to put down many pieces.
- Try to place the largest pieces on the board at the beginning of the game. If you save them for the end of the game, there may not be space for them. Keep an eye on the corners of your pieces — make sure you have options for your next move.
- Take advantage of the characteristics of your pieces. Their shapes give them different offensive or defensive potential, so learn to use them accordingly.
- Throughout the game, keep one or more means of escape on each side of the area containing your color (or colors).
- Block your opponent by covering his or her most advanced corners to prevent him or her from moving forward. Note: Be patient—it is sometimes better to hang back slightly from the opponent's pieces and let your opponent expose him or herself so that you can then block him or her more effectively.
- Take note of the squares where no other player can play and keep these spaces (and their corresponding pieces) in reserve while you play in a more exposed area. You can always come back to the protected spaces later.
- When playing, keep in mind not only your remaining pieces, but also your opponent's remaining pieces. Your opponent may not be able to exploit an empty area if he or she doesn't have the correct pieces.

Remember: Players who put all their pieces on the board can gain up to 20 points. Prevent your opponent from putting all of his or her pieces on the board even if this prevents you from placing some of your own pieces on the board.

Blokus® is based on the original concept by Bernard Tavitian.

Need Assistance? In the US and Canada, service.mattel.com or 1-800-524-8697, M-F 8AM – 6PM, ET.

SERVICE.MATTEL.COM



© 2008 Mattel, Inc., 636 Girard Avenue, East Aurora, NY 14052 U.S.A. All Rights Reserved. Consumer Relations (1800) 524-8697. Retain this address for future reference. Mattel U.K. Ltd., Vanwall Business Park, Maidenhead S.L.G. 4UB, Mattel Canada, Inc., Mississauga, Ontario, L5R 3W2. Mattel Australia Pty., Ltd., Richmond, Victoria. 3121. Consumer Advisory Service - 1300 135 312. Mattel East Asia Ltd., Room 1106, South Tower, World Finance Centre, Harbour City, Tsimshatsui, HK, China. Diimport & Diedarkan Oleh: Mattel SEA Ptd Ltd. (993532-P) Lot 13.5, Menara Lien Hoe, Persiaran Tropicana Golf Country Resort, 47410 PJ. Tel:03-78803817, Fax:10-78803817, Fax:10-78803817.

